## **OINDUSTRY NINE** STEM INSTALL GUIDE

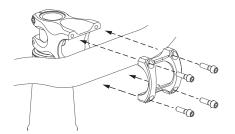
Industry Nine highly recommends that a qualified bicycle technician install your stem to ensure proper fit and torque.

Read all steps before beginning installation.

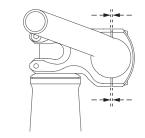
Please refer to your fork and handlebar manufacturers' recommended instalvlation specifications.



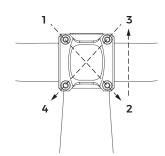
Slide stem body onto steerer tube.



Thread faceplate bolts into stem until snug.



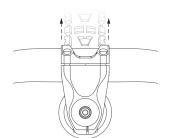
Ensure the gap is even on top and bottom between the faceplate and stem body.



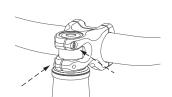
Tighten bolts to 5-6 Nm. Do not exceed handlebar manufacturer's specified torque.



Install top cap according to the fork manufacturer's specifications.



Ensure stem and bars are aligned with the front wheel.



Tighten bolts to 5-6 Nm. Do not exceed fork manufacturer's specified torque.